

Forward Looking Statements; Non-GAAP Financial Measures

This presentation contains forward looking statements within the meaning of the Private Securities Litigation Reform Act of 1995 and Canadian securities legislation, including, but not limited to, statements with respect to business development plans, future launch of products, expansion or enhancement of our portfolio or pipeline, and any other statements that refer to our expected, estimated or anticipated future results or that do not relate solely to historical facts. Statements including words such as "believes," "expects," "anticipates," "intends," "estimates," "plan," "will," "may," "look forward," "intend," "guidance," "future projects" or similar expressions are forward looking statements. Because these statements reflect our current views, expectations and beliefs concerning future events, these forward looking statements involve risks and uncertainties. Although Endo believes that these forward looking statements and information are based upon reasonable assumptions and expectations, readers should not place undue reliance on them, or any other forward looking statements or information in this presentation. Investors should note that many factors, as more fully described in press releases issued by Endo and in documents filed by Endo with securities regulators in the United States and Canada including under the caption "Risk Factors" in Endo's Form 10-K, Form 10-Q and Form 8-K filings, as applicable, with the Securities and Exchange Commission and with securities regulators in Canada on System for Electronic Document Analysis and Retrieval ("SEDAR") and as otherwise enumerated herein or therein, could affect Endo's future financial results and could cause Endo's actual results to differ materially from those expressed in any forward looking statements. The forward looking statements in this presentation are qualified by these risk factors. Endo assumes no obligation to publicly update any forward looking statements are result of new information, future developments or otherwise, except as may be requ

This presentation may refer to non-GAAP financial measures, including, among others, adjusted diluted net income per share from continuing operations, adjusted EBITDA, adjusted income from continuing operations, adjusted gross margin, adjusted operating expenses, adjusted effective tax rate, adjusted revenue and adjusted weighted average diluted shares that are not prepared in accordance with accounting principles generally accepted in the United States and that may be different from non-GAAP financial measures used by other companies. Endo utilizes these financial measures because (i) they are used by Endo, along with financial measures in accordance with GAAP, to evaluate Endo's operating performance; (ii) Endo believes that they will be used by certain investors to measure Endo's operating results; (iii) the Compensation & Human Capital Committee of Endo's Board of Directors uses adjusted diluted net income per share from continuing operations and adjusted EBITDA, or measures derived from such, in assessing the performance and compensation of substantially all of Endo's employees, including executive officers. Endo believes that presenting these non-GAAP measures provides useful information about Endo's performance across reporting periods on a consistent basis by excluding certain items, which may be favorable or unfavorable, pursuant to certain specified procedures. These non-GAAP measures should be considered supplemental to and not a substitute for financial information prepared in accordance with GAAP. Endo's definition of these non-GAAP measures may differ from similarly titled measures used by others. Investors are encouraged to review Endo's current report on Form 8-K furnished to the SEC on November 9, 2022, including exhibit 99.1 thereto, for Endo's definition of the non-GAAP financial measures in this presentation as well as a reconciliation of these non-GAAP financial measures to the most directly comparable GAAP measures.



Presentation Outline

- Strategic Priorities
- Business Performance
- Pipeline Update
- > Financial Results





Endo: A Diversified Specialty Pharmaceutical Company

Our Vision

Helping everyone we serve live their best life.

Our Mission

We develop and deliver life-enhancing products through focused execution.

Our Strategic Priorities

Expand & Enhance Our Portfolio

Reinvent How We Work

Be A Force For Good



Q3 2022 Snapshot

Revenues (U.S. \$M)	Q3 2022	Q3 2021
Branded Pharmaceuticals	\$204	\$231
Sterile Injectables	\$119	\$344
Generic Pharmaceuticals	\$201	\$174
International Pharmaceuticals	\$ 18	\$ 23
Total Revenues	\$542	\$772
Adjusted EBITDA (1)	\$211	\$387
(1) Acquired IPR&D charges included in Adjusted EBITDA	\$1	\$0

Table may not total due to rounding



Q3 2022 Performance (Reported Revenues in \$ millions)

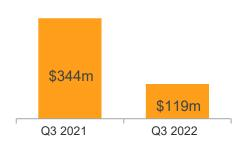
Branded Pharmaceuticals



	Y-o-Y Change	
Branded Pharm.	-12%	
Specialty Products	-10%	
XIAFLEX®	-1%	
Established Products	-17%	
■ Established Products ■ Specialty Products		

- XIAFLEX® revenues were unfavorably impacted by a disruption experienced by our third-party specialty pharmacy provider and challenging market conditions for specialty product office-based elective procedures
- Specialty Products portfolio decrease due primarily to NASCOBAL® lower net price driven by channel mix and QWO® destocking.
- Established Products portfolio declined due to competitive pressures

Sterile Injectables



	Y-o-Y Change
Sterile Injectables	-65%
VASOSTRICT®	-87%
ADRENALIN®	-13%

Decline in Sterile Injectables driven by decreased VASOSTRICT® revenues due to lower price and market share resulting from generic competition and lower overall market volumes as COVID-19 related hospitalizations decline




Q3 2022 Performance (Reported Revenues in \$ millions)

Generic Pharmaceuticals



Increase primarily attributable to better than planned varenicline revenues, the only FDAapproved generic version of Chantix® launched during third-quarter 2021, partially offset by competitive pressure on certain other generic products

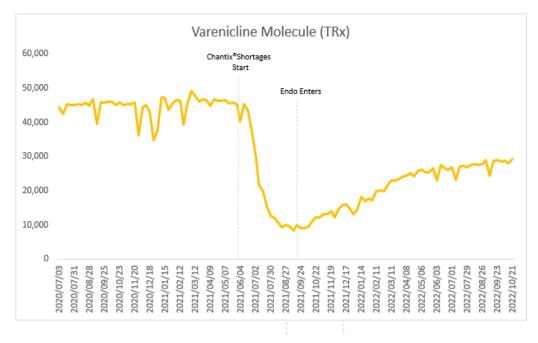
International Pharmaceuticals



Decrease primarily attributable to competitive pressures and the expiration of a product agreement



Varenicline: Driving Market Growth and Enabling Market Share Gains



- Currently the only FDA approved generic on the market
- Vertically integrated from API to final finished product
- Expanded capacity to meet demand
- Endo's market share stands at ~93% (IQVIA weekly data)
- Launched starter kits for ease in starting new patients
- Investment in omnichannel marketing to create generic varenicline availability awareness



Strategic Focus on More Durable and Differentiated Products

Pipeline Highlights

Branded Business:

> XIAFLEX®

Plantar Fibromatosis - Last patient in Phase II study expected in 4Q'22

Plantar Fasciitis – Launching proof of concept clinical study during 4Q'22

> TLC599:

Phase III study participants showed improvements consistent with Phase II but not statistically significant to placebo. Evaluating next steps with TLC

> QWO®

<u>APHRODITE</u> – Ongoing open label study. Receiving early data across 7 cohorts. Full study completion expected mid-2023.

Sterile Injectable & Generic Businesses:

- New Product Launches: targeting launch of ~10 products in 2022; 6 launched year-to-date
- Filings: ~30 Pending filings, ~50% ANDAs FTF/FTM
- Pipeline: ~40 projects in development; >90% are Sterile Injectables; ~ 2/3rd are ready-to-use or other differentiated products



Q3 2022: Financial Results (Continuing Operations*)

	US GAAP		Non-GAAP	
(U.S. \$, and Shares in millions)	Q3 '22	Q3 '21	Q3 '22	Q3 '21
Total Revenues, net	\$542	\$772	\$542	\$772
Gross Margin %	51.8%	62.9%	67.8%	73.6%
Operating (Loss) Income (1)	\$(513)	\$89	\$193	\$365
(Loss) Income (1)	\$(718)	\$(49)	\$112	\$189
Effective Tax Rate (1)	(1.5)%	(3.2)%	3.4%	14.2%
Diluted Net (Loss) Income per Share (1)	\$(3.05)	\$(0.21)	\$0.47	\$0.80
Weighted Average Diluted Shares Outstanding	235	234	236	236
(1) Acquired IPR&D charges included in determining indicated amounts	\$1	\$0	\$1	\$0

^{*} Continuing Operations excludes ASTORA (formerly known as AMS Women's Health)



Cash Flow Prior to Debt Payments

	Q3 2022 YTD	Q3 2021 YTD
US \$M	Actual	Actual
Adjusted EBITDA	\$682	\$1,089
Cash Interest	(\$290)	(\$346)
Changes in Net Working Capital	\$77	\$19
Cash Taxes, Net Refund (Payments)	(\$7)	\$51
Other [1]	\$13	(\$57)
Cash Flow from Operations – Pre-Litigation / Certain Legal Expenses and Restructuring	\$475	\$757
Cost reduction initiatives and Other	(\$105)	(\$45)
Litigation Payments, Net / Legal Expenses - Opioids [2][3]	(\$184)	(\$158)
Litigation Payments, Net / Legal Expenses - Mesh [2][3]	(\$44)	(\$89)
Litigation Payments, Net - Other ^[2]	\$17	(\$4)
Cash Flow from Operations	\$160	\$461
Decrease (Increase) in Restricted Cash - Mesh	\$20	\$41
Capital Expenditures, Net	(\$67)	(\$64)
Other ^[4]	(\$206)	(\$37)
Unrestricted Cash Flow Prior to Debt Payments	(\$94)	\$401
Memo: Unrestricted Cash Disbursements - Opioids ^[5] Unrestricted Cash Disbursements - Mesh ^[5]	(\$184) (\$24)	(\$158) (\$48)

- [1] Includes certain payments for cost reduction initiatives, contingent consideration and milestones, as well as certain adjustments to reconcile Adjusted EBITDA and Cash Flow from Operations and changes in certain other assets and liabilities which provided or used cash.
- [2] Includes payments (including direct payments to plaintiffs and payments to plaintiffs from Qualified Settlement Funds) and receipts (including insurance reimbursements) related to litigation.
- [3] Includes related legal expenses. The opioid-related amount in 2022 reflects the recovery of certain previously incurred opioid related legal expenses.
- [4] Includes, among other things, payments for acquired in-process R&D (IPR&D) and other one-time payments. The 2022 amount includes IPR&D payments of \$35M to Nevakar, Inc. and \$30M to Taiwan Liposome Company, Ltd. (TLC), restricted cash deposits of \$85M in connection with the TLC Agreement, and \$41M to fund certain insurance programs.
- [5] Represents the sum of related net cash distributions for litigation payments, legal expense and changes in restricted cash.

Table may not total due to rounding.



Our Strategic Priorities

Expand & Enhance Our Portfolio

We are investing to build a more differentiated and durable portfolio that benefits our customers and creates sustainable longterm value.

Reinvent How We Work

We are embracing the future by accelerating new ways of working to better serve our customers, promote innovation, and improve productivity.

Be A Force For Good

We are committed to the adoption of more sustainable practices that positively impact our stakeholders, including the promotion of diversity & inclusion in all we do.



